





www.icc-es.org | (800) 423-6587 | (562) 699-0543

A Subsidiary of the International Code Council®

# ICC-ES Evaluation Report ESR-4244

Reissued August 2023 Revised September 2023

This report is subject to renewal August 2025.

DIVISION:06 00 00—WOOD, PLASTICS AND

COMPOSITES

Section: 06 05 73.13—Fire-Retardant Wood Treatment

REPORT HOLDER:

KOPPERS PERFORMANCE CHEMICALS

**EVALUATION SUBJECT:** 

FLAMEPRO® FIRE-RETARDANT-TREATED WOOD

**ADDITIONAL LISTEES:** 

**ALLWEATHER WOOD LLC** 

**BIEWER LUMBER** 

C.M. TUCKER LUMBER SALES, LLC

**CULPEPER WOOD PRESERVERS** 

**GREAT SOUTHERN WOOD PREERVING** 

**HIXSON LUMBER SALES** 

L.A. LUMBER TREATING, LTD.

**MENDOCINO FOREST PRODUCTS** 

SOLIDWOOD FOREST LTD.

STEINKAMP WAREHOUSE, INC.

**WESTERN WOOD PRESERVING COMPANY** 

WOODLAND WOOD PRESERVERS, LTD.

### 1.0 EVALUATION SCOPE

### Compliance with the following codes:

- 2018, 2015, 2012, 2009 and 2006 International Building Code<sup>®</sup> (IBC)
- 2018, 2015, 2012, 2009 and 2006 International Residential Code® (IRC)

For evaluation for compliance with codes adopted by Los Angeles Department of Building and Safety (LADBS), see ESR-4244 LABC and LARC Supplement.

### Properties evaluated:

- Flame spread
- Structural
- Corrosion
- Hygroscopicity
- Fire-resistance-rated Wall Assemblies

### **2.0 USES**

FlamePRO<sup>®</sup> fire-retardant-treated wood is used in areas that are not exposed to the weather or wetting, but may be exposed to dampness where the code permits the use of wood or fire-retardant-treated wood.

### 3.0 DESCRIPTION

### 3.1 General:

FlamePRO<sup>®</sup> fire-retardant-treated wood is lumber and plywood impregnated with FlamePRO<sup>®</sup> fire-retardant chemicals by a pressure process.

FlamePRO® treatment of lumber of the following species have been evaluated as being fire retardant:

Southern Pine Red Pine

Douglas Fir Ponderosa Pine

Western Hemlock White Fir

Alpine Fir Hem Fir

Lodgepole Pine Balsam Fir

White Spruce Jack Pine

Spruce-Pine-Fir Engelmann Spruce

Red Spruce Black Spruce

FlamePRO® treatment of plywood fabricated with face and back veneers of the following species have been evaluated as being fire retardant:

Douglas Fir Southern Pine

### 3.2 Flame Spread:

FlamePRO® fire-treated wood has a flame-spread index of 25 or less when subjected to ASTM E84 tests in accordance with IBC Section 2303.2 and shows no evidence of significant progressive combustion when the tests are continued for an additional 20-minute period.





### 3.3 Structural Strength and Durability:

The effects of FlamePRO® fire-retardant treatment on the strength of the treated lumber and plywood must be accounted for in the design of the wood members and their connections as required by this section. Load duration factors greater than 1.6 are not permitted to be used in the design.

The strength properties of lumber when treated with FlamePRO® fire-retardant chemicals and used in applications at ambient temperatures up to 150°F (66°C), are subject to the design factors shown in Tables 1 and 2 of this report.

The strength properties of plywood, when treated with FlamePRO<sup>®</sup> fire-retardant chemicals and used in applications at temperatures up to 170°F (77°C), are subject to the span limitations shown in Table 3 of this report.

### 3.4 Corrosion:

The corrosion rate of aluminum, carbon steel, galvanized steel, stainless steel, copper or red brass in contact with wood is not increased by FlamePRO® fire-retardant treatment when the product is used as recommended by the manufacturer.

### 3.5 Hygroscopicity:

FlamePRO® treated wood qualifies as an Interior Type A (HT) fire-retardant wood in accordance with the American Wood Protection Association (AWPA) Standard U1, Commodity Specification H, Use Category UCFA.

### 4.0 DESIGN AND INSTALLATION

### 4.1 General:

Structural systems that include FlamePRO® fire-retardant-treated lumber or plywood must be designed and installed in accordance with the applicable code using the appropriate lumber design value adjustment factors and plywood spans from Tables 1, 2 and 3 of this report. Ventilation must be provided in accordance with the applicable codes.

The design value adjustment factors and plywood load and spans in Tables 1, 2 and 3 of this report are applicable under elevated temperatures resulting from cyclic climatic conditions. They are not applicable under continuous elevated temperatures resulting from manufacturing or other processes that require special consideration in design.

The treated lumber and plywood must only be used in areas (including attic spaces) where the lumber is exposed to temperatures of 150°F (66°C) or less and the plywood is exposed to temperatures of 170°F (76.5°C) or less.

Exposure to precipitation during storage or installation must be avoided. If material does become wet, it must be replaced or permitted to dry (maximum 19 percent moisture content for lumber and 15 percent moisture content for plywood) prior to covering or enclosure by wallboard or other construction materials.

### 4.2 Fasteners:

Fasteners used in FlamePRO® fire-retardant-treated wood must be galvanized steel, stainless steel, silicon bronze or copper, in accordance with 2018 and 2015 IBC Section 2304.10.5 (2012, 2009 and 2006 IBC Section 2304.9.5) and 2018, 2015, 2012 and 2009 IRC Section 317.3 (2006 IRC Section R319.3), and must be subject to the design value adjustments indicated in Table 1 of this report.

# 4.3 Use as a Component of Fire-resistance-rated Wall Assemblies:

- **4.3.1 One-hour Exterior Wall Assemble (Rated from One-Side Interior):** In Type III, Type IV and Type V construction, the exterior wall assemblies must be constructed of FlamePRO® treated wood studs and plywood. The design values for the studs must be adjusted in accordance with Tables 1 and 2. The allowable spans for the plywood sheathing must be in accordance with the spans given in Table 3 for FlamePRO® Wall/Subfloor. The fire-resistance rating is required from only the interior side. The wall must be constructed in accordance with Figure 2.
- **4.3.2 Two-hour Exterior Wall Assembly (Rated from One-Side Interior):** In Type III, Type IV and Type V construction, the exterior wall assemblies must be constructed of FlamePRO® treated wood studs and plywood. The design values for the studs must be adjusted in accordance with Tables 1 and 2. The allowable spans for the plywood sheathing must be in accordance with the spans given in Table 3 for FlamePRO® Wall/Subfloor.

The fire-resistance rating is required from only the interior side. The wall must be constructed in accordance with Figure 3.

**4.3.3 One-hour Exterior Wall Assembly (Rated from Interior and Exterior):** In Type III, Type IV and Type V construction, the exterior wall assemblies must be constructed of FlamePRO® treated wood studs and plywood. The design values for the studs must be adjusted in accordance with Tables 1 and 2. The allowable spans for the plywood sheathing must be in accordance with the spans given in Table 3 for FlamePRO® Wall/Subfloor.

When the fire-resistance rating is required from either exterior or interior side, the wall must be constructed in accordance with Figure 4.

**4.3.4 Two-hour Exterior Wall Assembly (Two-Hour Rated from Interior and One-Hour Rated from Exterior):** In Type III, Type IV and Type V construction, the exterior wall assemblies must be constructed of FlamePRO® treated wood studs and plywood. The design values for the studs must be adjusted in accordance with Tables 1 and 2. The allowable spans for the plywood sheathing must be in accordance with the spans given in Table 3 for FlamePRO® Wall/Subfloor.

When the fire-resistance rating is required from either One-Hour exterior or Two-Hour interior side, the wall must be constructed in accordance with Figure 5.

### 4.4 Plywood Diaphragms and Shear Walls:

Wood-frame diaphragms and shear walls must be constructed in accordance with 2018, 2015 and 2012 IBC Sections 2306.2 and 2306.3 (2009 and 2006 IBC Sections 2306.3 and 2306.4), respectively.

When FlamePro® fire-retardant-treated plywood is used in a diaphragm or shear wall, the panel thickness must be increased by ½ inch than that determined for the allowable shear values in Sections 4.2 or 4.3 of ANSI/AWC Special Design Provisions for Wind and Seismic (SDPWS) or as shown in the tables referenced in 2018, 2015 and 2012 IBC Sections 2306.2 and 2306.3 (2009 and 2006 IBC Sections 2306.3 or 2306.4). The span rating shall be as noted as per the evaluation report. Thickness to be used for FRT plywood compared to untreated plywood in diaphragm and shear walls are shown as follows:

| FlamePRO® FRT Plywood Thickness | Untreated Plywood Thickness           |  |  |  |  |  |
|---------------------------------|---------------------------------------|--|--|--|--|--|
| (inches)                        | (inches) <sup>7</sup> / <sub>16</sub> |  |  |  |  |  |
| 19/32                           | <sup>15</sup> / <sub>32</sub>         |  |  |  |  |  |
| 5/8                             | 1/2                                   |  |  |  |  |  |
| <sup>23</sup> / <sub>32</sub>   | <sup>19</sup> / <sub>32</sub>         |  |  |  |  |  |
| 3/4                             | 5/8                                   |  |  |  |  |  |
| 7/8                             | <sup>23</sup> / <sub>32</sub>         |  |  |  |  |  |
| 7 <sub>/8</sub>                 | 3/4                                   |  |  |  |  |  |

### 5.0 CONDITIONS OF USE

The FlamePRO® fire-retardant-treated wood described in this report complies with, or is a suitable alternative to what is specified in, those codes listed in Section 1.0 of this report, subject to the following conditions:

- 5.1 Strength calculations must be subject to the design factors or span ratings shown in Tables 1, 2 and 3 of this report.
- 5.2 The design value adjustment factors and span ratings given in this report must only be used for unincised dimension lumber and plywood of the species noted in this report.
- 5.3 FlamePRO® treated wood must not be installed where it will be exposed to precipitation, direct wetting or regular condensation.
- **5.4** FlamePRO® treated wood must not be used in contact with the ground.
- 5.5 FlamePRO® lumber must not be ripped or milled as this will alter the surface-burning characteristics and invalidate the flame spread classification. Wall, Floor and Roof Framing, consisting of end cuts, holes, joints such as tongue and groove, bevel, scarf, and lap, may be used.
- 5.6 Treatment is at the facilities of the listees noted in this report under a quality control program with inspections by ICC-ES and Underwriters Laboratory FR-S, Timber Products Inspection, Inc. (AA-696) or Southern Pine Inspection Bureau (AA-680).

### **6.0 EVIDENCE SUBMITTED**

Data in accordance with the ICC-ES Acceptance Criteria for Fire-retardant-treated Wood (AC66), dated June 2015, (editorially revised April 2018).

### 7.0 IDENTIFICATION

- 7.1 The ICC-ES mark of conformity, electronic labeling, or the evaluation report number (ICC-ES ESR-4244) along with the name, registered trademark, or registered logo of the report holder [and/or listee] must be included in the product label.
- 7.2 In addition, lumber and plywood treated with FlamePRO® fire-retardant chemicals must be identified by the structural grade mark of an approved agency. In addition, all treated lumber and plywood must be stamped with the name of the inspection agency [Underwriters Laboratory FR-S, Timber Products Inspection, Inc. (AA-696) or Southern Pine Inspection Bureau (AA-680)]; the Koppers Performance Chemicals, or listee, name and location; the production plant identification; labeling information in accordance with 2018, 2015, 2012 and 2009 IBC Section 2303.2.4

(2006 IBC Section 2303.2.1) or 2018 and 2015 IRC Section R802.1.5.4 [2012 and 2009 IRC Section R802.1.3.4 (2006 IRC Section R802.1.3.1)]; and the evaluation report number (ESR-4244). Refer to Figure 1.

**7.3** The report holder's contact information is the following:

KOPPERS PERFORMANCE CHEMICALS 1016 EVEREE INN ROAD GRIFFIN, GEORGIA 30224 (770) 233-4200 www.kopperspc.com

7.4 The Additional Listees' contact information is the following:

ALLWEATHER WOOD LLC 715 DENVER AVENUE LOVELAND, COLORADO 80537 (970) 667-4082 www.allweatherwood.com

BIEWER LUMBER 524 EAST UNION STREET SENECA, ILLINOIS 61360 (815) 357-6792

www.biewerlumber.com

C.M. TUCKER LUMBER SALES, LLC POST OFFICE BOX 7 PAGELAND, SOUTH CAROLINA 29728 www.cmtuckerlumber.com

CULPEPER WOOD PRESERVERS POST OFFICE BOX 1148 CULPEPER, VIRGINIA 22701 (540) 825-5200 www.culpeperwood.com

GREAT SOUTHERN WOOD PRESERVING, INC. 2290 PLUNKETT ROAD CONYER, GEORGIA 30012 (770) 922-8714 www.yellawood.com

HIXSON LUMBER SALES POST OFFICE BOX 816028 DALLAS, TEXAS 75381 (972) 446-9000

www.hixsonlumbersales.com

L.A. LUMBER TREATING LTD. 15500 VALENCIA AVENUE FONTANA, CALIFORNIA 92335 (909) 357-2136 CaliforniaCascade.com

MENDOCINO FOREST PRODUCTS, LLC 880 KUNZLER RANCH ROAD UKIAH, CALIFORNIA 95482 (707) 272-1141 www.mfp.com

SOLIDWOOD FOREST LTD. 42511 OLD HOUSTON HIGHWAY WALLER, TEXAS 77484 (281) 351-9109

SOLIDWOOD FOREST, LTD. 16801 FM2920 TOMBAL, TEXAS 77277 (281) 351-9109 www.solidwoodforest.com STEINKAMP WAREHOUSE, INC. 1000 NORTH MAIN STREET – HIGHWAY 231 HUNTINGBURG, INDIANA 47542 (812) 683-3860

WESTERN WOOD PRESERVING COMPANY POST OFFICE BOX 1250 SUMNER, WASHINGTON 98390 (253) 863-8191 www.westernwoodpreserving.com

WOODLAND WOOD PRESERVERS, LTD. POST OFFICE BOX 1443 WOODLAND, CALIFORNIA 95776 (530) 666-1261

7.5 The manufacturing locations are as follows:

ALLWEATHER WOOD LLC: ALLWEATHER WOOD LLC 715 DENVER AVENUE LOVELAND, COLORADO 80537

BIEWER LUMBER: BIEWER LUMBER 524 EAST UNION STREET SENECA, ILLINOIS 61360

BIEWER LUMBER 6111 W MOUNT HOPE HIGHWAY LANSING, MICHIGAN 48917

C.M. TUCKER LUMBER SALES, LLC: C.M. TUCKER LUMBER SALES, LLC 601 N. PEARL STREET PAGELAND, SOUTH CAROLINA 29778

CULPEPER WOOD PRESERVERS: CULPEPER WOOD PRESERVERS 208 FLINT LAKE ROAD COLUMBIA, SOUTH CAROLINA 29223

CULPEPER WOOD PRESERVERS 10229 TIDEWATER TRAIL FREDERICKSBURG, VIRGINIA 22408

CULPEPER WOOD PRESERVERS OF ORANGEBURG 860 CANNON BRIDGE ROAD ORANGEBURG, SOUTH CAROLINA 29116

CULPEPER WOOD PERSERVERS OF ATHENS, INC. 796 SCHOHARIE TURNPIKE ATHENS, NEW YORK 12015 GREAT SOUTHERN WOOD PRESERVING, INC.: GREAT SOUTHERN PRESERVING, INC. 2290 PLUNKETT ROAD CONYER, GEORGIA 30012

HIXSON LUMBER SALES: HIXSON LUMBER SALES 5151 SOUTH LOOP EAST HOUSTON, TEXAS 77233-0376

HIXSON LUMBER SALES 125 HIXSON ROAD PLUMERVILLE, ARKANSAS 72127

HIXSON LUMBER SALES 207 THOMAS MILL ROAD WINNFIELD, LOUISIANA 71483

L.A. LUMBER TREATING LTD.: L.A. LUMBER TREATING LTD. 15000 VALENCIA AVENUE FONTANA, CALIFORNIA 92335 (909) 357-2136

MENDOCINO FOREST PRODUCTS, LLC: MENDOCINO FOREST PRODUCTS, LLC 880 KUNZLER RANCH ROAD UKIAH, CALIFORNIA 95482

SOLIDWOOD FOREST LTD.: SOLIDWOOD FOREST LTD. 42511 OLD HOUSTON HIGHWAY WALLER, TEXAS 77484

SOLIDWOOD FOREST LTD. 2250 N CRESSON HIGHWAY CRESSON, TEXAS 76035

STEINKAMP WAREHOUSE, INC.: STEINKAMP WAREHOUSE, INC. 1000 NORTH MAIN STREET – HIGHWAY 231 HUNTINGBURG, INDIANA 47542

WESTERN WOOD PRESERVING COMPANY: WESTERN WOOD PRESERVING COMPANY 1313 ZEHNDER STREET SUMNER, WASHINGTON 98390

WOODLAND WOOD PRESERVERS, LTD.: WOODLAND WOOD PRESERVERS, LTD. 1492 CHURCHILL DOWNS AVE WOODLAND, CALIFORNIA 95776

TABLE 1—STRENGTH DESIGN FACTORS FOR FlamePRO® FIRE RETARDANT TREATED LUMBER COMPARED TO UNTREATED LUMBER APPLICABLE AT SERVICE TEMPERATURES UP TO 100°F (38°C)

| STRENGTH DESIGN FACTORS                               | SOUTHERN PINE | DOUGLAS FIR | SPRUCE-PINE-FIR | OTHER SPECIES |
|---|---------------|-------------|-----------------|---------------|
| Modulus of Rupture (MOR), [F <sub>b</sub> ]           | 0.82          | 1.00        | 0.95            | 0.82          |
| Modulus of Elasticity (MOE), [E]                      | 0.87          | 1.00        | 0.94            | 0.87          |
| Work to Maximum Load (WML)                            | 0.72          | 0.93        | 0.90            | 0.72          |
| Ultimate Tensile Strength (UTS), [F <sub>t</sub> ]    | 0.99          | 1.00        | 0.98            | 0.98          |
| Maximum Compressive Strength (MCS), [F <sub>c</sub> ] | 0.96          | 0.96        | 1.00            | 0.96          |
| Ultimate Shear Strength (USS), [F <sub>v</sub> ]      | 0.95          | 1.00        | 0.99            | 0.95          |
| Fasteners/Connectors                                  | 0.90          | 0.90        | 0.90            | 0.90          |

TABLE 2—STRENGTH DESIGN FACTORS FOR FlamePRO® FIRE RETARDANT TREATED LUMBER COMPARED TO UNTREATED LUMBER APPLICABLE AT SERVICE TEMPERATURES UP TO 150°F (66°C) 1,2

| STRENGTH DESIGN                                       | Southern Pine<br>Climate Zone |      | Douglas Fir<br>Climate Zone |      | Spruce-Pine-Fir<br>Climate Zone |      |      | Other Species Climate Zone |      |      |      |      |
|---|-------------------------------|------|-----------------------------|------|---------------------------------|------|------|----------------------------|------|------|------|------|
| FACTORS   | 1A                            | 1B   | 2                           | 1A   | 1B                              | 2    | 1A   | 1B                         | 2    | 1A   | 1B   | 2    |
| Modulus of Rupture (MOR) , [E]                        | 0.82                          | 0.82 | 0.82                        | 0.88 | 0.93                            | 0.98 | 0.81 | 0.87                       | 0.93 | 0.81 | 0.82 | 0.82 |
| Modulus of Elasticity (MOE), [E]                      | 0.87                          | 0.87 | 0.87                        | 1.00 | 1.00                            | 1.00 | 0.94 | 0.94                       | 0.94 | 0.87 | 0.87 | 0.87 |
| Work to Maximum Load (WML)                            | 0.69                          | 0.70 | 0.71                        | 0.92 | 0.93                            | 0.93 | 0.69 | 0.77                       | 0.87 | 0.69 | 0.70 | 0.71 |
| Ultimate Tensile Strength (UTS), $[F_t]$              | 0.70                          | 0.84 | 0.96                        | 1.00 | 1.00                            | 1.00 | 0.81 | 0.90                       | 0.97 | 0.70 | 0.84 | 0.96 |
| Maximum Compressive Strength (MCS), [F <sub>c</sub> ] | 0.66                          | 0.81 | 0.93                        | 0.84 | 0.89                            | 0.94 | 0.83 | 0.91                       | 0.98 | 0.66 | 0.81 | 0.93 |
| Ultimate Shear Strength (USS), [F <sub>v</sub> ]      | 0.66                          | 0.80 | 0.93                        | 0.88 | 0.93                            | 0.98 | 0.82 | 0.91                       | 0.97 | 0.66 | 0.80 | 0.93 |
| Fasteners/Connectors                                  | 0.66                          | 0.81 | 0.90                        | 0.84 | 0.89                            | 0.90 | 0.83 | 0.90                       | 0.90 | 0.66 | 0.81 | 0.90 |

<sup>&</sup>lt;sup>1</sup> Climate Zone definitions:

TABLE 3—MAXIMUM LOADS AND SPANS FOR FIAMEPRO® FIRE RETARDANT TREATED PLYWOOD AT SERVICE TEMPERATURES FROM > 100°F (38°C) UP TO 170°F (77°C) 1,2,3,4,5

| DANEL CHEATHING THICKNESS                                   | Span Rating for<br>Untreated<br>Roof/Sub-floor<br>Sheathing | FlamePRO <sup>®</sup> | Roof She     | FlamePRO <sup>®</sup><br>Wall or Subfloor |           |                       |
|---|---|-----------------------|--------------|---|-----------|-----------------------|
| PANEL/SHEATHING THICKNESS                                   |   | Span                  | Climate Zone |   |           | Span                  |
|   |   | (Inches)              | 1A           | 1B  | 2         | (Inches)              |
| 15/ <sub>32,</sub> 1/ <sub>2</sub>                          | 32/16   | 24                    | 31           | 47  | 68        | 16<br>24 (walls only) |
| <sup>19</sup> / <sub>32</sub> , <sup>5</sup> / <sub>8</sub> | 40/20   | 24<br>32              | 48<br>27     | 74<br>42                                  | 107<br>60 | 20<br>20              |
| <sup>23</sup> / <sub>32</sub> , <sup>3</sup> / <sub>4</sub> |   | 32<br>48              | 34<br>15     | 52<br>23                                  | 76<br>34  | 24<br>24              |
| 7/<br>8   | 48/24   | 32<br>48              | 43<br>19     | 66<br>29                                  | 95<br>42  | 24<br>24              |
| 1   |   | 32<br>48              | 58<br>26     | 88<br>39                                  | 127<br>57 | 24<br>24              |
| 11/8  |   | 32<br>48              | 73<br>32     | 111<br>49                                 | 161<br>71 | 24<br>24              |

<sup>&</sup>lt;sup>1</sup> For Surface Temperatures < 100°F, use Untreated Span Ratings

Zone 1 – Minimum design roof live load or maximum ground snow load ≤ 20 psf (960 Pa)
Zone 1A – Southwest Arizona, Southeast Nevada (Area Bounded by Las Vegas-Yuma-Phoenix-Tucson)

Zone 1B - All other qualifying areas of the United States

Zone 2 – Maximum ground snow load > 20 psf (960 Pa)

<sup>&</sup>lt;sup>2</sup> Duration of load adjustments for snow loads, 7-day (construction) loads, and wind loads as given in the National Design Specification® for Wood Construction® (NDS) also apply.

<sup>&</sup>lt;sup>2</sup> Allowable total loads are for unsanded, Structural 1 & 2 Grade plywood, manufactured with Group 1 Species, stress grade S-2 (F<sub>b</sub>=1650 psi), one-and-two span conditions

<sup>&</sup>lt;sup>3</sup> For allowable live loads, subtract dead loads (assumed to be 8 psf) from total loads listed above.

<sup>&</sup>lt;sup>4</sup> Climate Zone definitions:

Zone 1 – Minimum design roof live load or maximum ground snow load ≤ 20 psf (960 Pa)

Zone 1A – Southwest Arizona, Southeast Nevada (Area Bounded by Las Vegas-Yuma-Phoenix-Tucson)

Zone 1B - All other qualifying areas of the United States

Zone 2 – Maximum ground snow load > 20 psf (960 Pa)

<sup>&</sup>lt;sup>5</sup> For other load conditions, contact manufacturer.

## FlamePRO® Sample Labels



Interior Type A High Temperature (HT) Fire Retardant Treated Wood

ESR-4244 KDAT

Species Year

Treater Name • Location

### LUMBER

FLAME SPREAD/SMOKE DEVELOPED: ASTM E84 30 MINUTE TEST: 25 or less

> SPIB Monitored (AA-680) STD-FLP-18

# FlamePR@°

Interior Type A High Temperature (HT) Fire Retardant Treated Wood

ESR-4244 KDAT

Species Year

Treater Name • Location

### **PLYWOOD**

FLAME SPREAD/SMOKE DEVELOPED: ASTM E84 30 MINUTE TEST: 25 or less

> SPIB Monitored (AA-680) STD-FLP-18



Interior Type A High Temperature (HT) Fire Retardant Treated Wood

ESR-4244 KDAT

Species Year

Treater Name • Location

### LUMBER

FLAME SPREAD/SMOKE DEVELOPED: ASTM E84 30 MINUTE TEST: 25 or less

> TP Monitored (AA-696) STD-FLP-18



Interior Type A High Temperature (HT) Fire Retardant Treated Wood

ESR-4244 KDAT

Species Year

Treater Name • Location

### **PLYWOOD**

FLAME SPREAD/SMOKE DEVELOPED: ASTM E84 30 MINUTE TEST: 25 or less

> TP Monitored (AA-696) STD-FLP-18



Interior Type A High Temperature (HT) Fire Retardant Treated Wood

ESR-4244 KDAT

Species Year

Treater Name • Location

# UL Classified FR-S LUMBER

FLAME SPREAD/SMOKE DEVELOPED: 30 MINUTE TEST: 25 or less

STD-FLP-18



Interior Type A High Temperature (HT) Fire Retardant Treated Wood

ESR-4244 KDAT

Species Year

Treater Name • Location

# UL Classified FR-S PLYWOOD

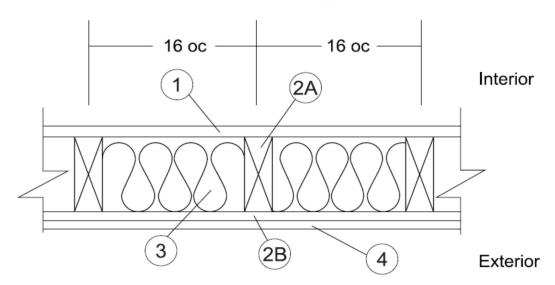
FLAME SPREAD/SMOKE DEVELOPED: 30 MINUTE TEST: 25 or less

STD-FLP-18

FIGURE 1—LUMBER AND PLYWOOD STAMPS

# Fire Retardant Wood FlamePRO® Lumber and Plywood ASTM E119 Rating: One-Hour Load Bearing (2015 NDS – F 0.96 for FRWT) Rated from One Side (Interior Side Only)

## 1 Hour Load Bearing Wall



 GYPSUM BOARD [Interior): One-layer Type C USG Firecode® C Core complying with ASTM C1396, minimum <sup>5</sup>/<sub>8</sub>-inch-thick (16 mm), 4 feet (1.2 m) wide applied vertically, fastened to framing. Joints covered with paper tape and joint compound.

### FASTENERS (Not Shown):

- A. FACE LAYER- Minimum No. 6 x 2 inches (51 mm) long Type S or W screws spaced maximum 8 inches (203 mm) on center (o.c.) and heads covered with joint compound.
- B. BASE LAYER Minimum No. 6 x 1<sup>5</sup>/<sub>8</sub> inches (41 mm) long Type S or W screws, spaced maximum 6 inches (152 mm) o.c.
- 2. CERTIFIED MANUFACTURER:

Koppers Performance Chemicals

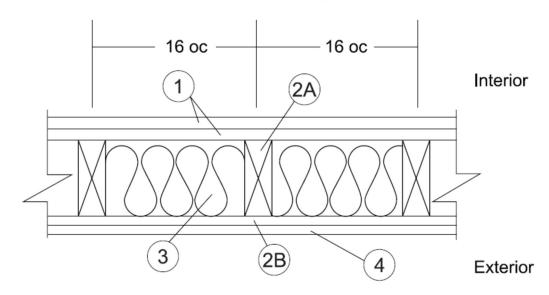
CERTIFIED PRODUCT: FlamePRO®

2A. CERTIFIED MODEL: FlamePRO® Lumber FlamePRO® Lumber is minimum 2 x 4 inches nominal wood studs, spaced maximum 16 inches (406 mm) o.c., double top plates and single bottom plate fastened together with 16d common nails.

- 2B. CERTIFIED MODEL (Exterior): Flame PRO® Plywood FlamePRO® Plywood, min. <sup>15</sup>/<sub>32</sub>-inch-thick (11.9 mm), applied vertically over the specified framing with minimum 2<sup>3</sup>/<sub>8</sub>-inch-long (60.3 mm), 0.113 inch (2.9 mm) diameter nails, spaced maxium 8 inches (203 mm) o.c. around the perimeter and maximum 12 inches (305 mm) o.c. in the field. Horizontal joints must be blocked.
- INSULATION: Class A Fiberglass batt insulation minimum 3¹/₂-inch-thick (89 mm) R-13 friction fit between the studs. If 2 x 6 inches nominal wood studs are used, fiberglass batt insulation shall be min. 5¹/₂-inch-thick (140 mm) R-19.
- 4. EXTERIOR FACINGS (Optional): Materials installed in accordance with manufacturer's installation instructions:
  - Masonry brick veneer or concrete
  - Portland cement or synthetic stucco systems with selffurring metal lath or adhesive base coat
  - Hardboard, wood structural panel, plywood, or fibercement siding
  - Metal siding
  - · Vinyl siding exterior plastic

# Fire Retardant Wood FlamePRO® Lumber and Plywood ASTM E119 Rating: Two-Hour Load Bearing (2015 NDS – F 0.96 for FRWT) Rated from One Side (Interior Side Only)

# 2 Hour Load Bearing Wall



 GYPSUM BOARD [Interior): Two layers Type C USG Firecode® C Core complying with ASTM C1396, minimum <sup>5</sup>/<sub>8</sub>- inch-thick (16 mm), 4 feet (1.2 mm) wide applied vertically, fastened to framing. Face layer joints staggered with base layer and covered with paper tape and joint compound.

### FASTENERS (Not Shown):

- A. FACE LAYER- MinimumNo. 6 x 2 inches (51 mm) long Type S or W screws spaced maximum 8 inches (203 mm) on center (o.c.) and heads covered with joint compound.
- BASE LAYER Minimum No. 6 x 1<sup>5</sup>/<sub>8</sub> inches (41 mm) long Type S or W screws, spaced maximum 6 inches (152 mm) o.c.
- CERTIFIED MANUFACTURER: Koppers Performance Chemicals

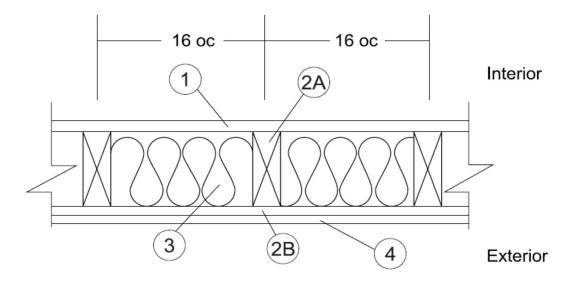
### CERTIFIED PRODUCT: FlamePRO®

2A. CERTIFIED MODEL: FlamePRO® Lumber FlamePRO® Lumber is minimum 2 x4 inches nominal wood studs, spaced max. 16 inches (406 mm) o.c., double top plates and single bottom plate fastened together with 16d common nails.

- 2B. CERTIFIED MODEL (Exterior): FlamePRO® Plywood FlamePRO® Plywood, minimum <sup>15</sup>/<sub>32</sub>-inch-thick (11.9 mm), applied vertically over the specified framing with min. 2³/<sub>8</sub>-inches-long (60 mm), 0.113 inch (2.9 mm) diameter nails, spaced maximum 8 inches (203 mm) o.c. around the perimeter and maximum 12 inches (305 mm) o.c. in the field. Horizontal joints must be blocked.
- 3. INSULATION: Class A Fiberglass batt insulation minimum 3<sup>1</sup>/<sub>2</sub>-inches-thick (89 mm) R-13 friction fit between the studs. If 2 x 6 inches nominal wood studs are used, fiberglass batt insulation shall be min. 5<sup>1</sup>/<sub>2</sub>-inch-thick (140 mm) R-19.
- 4. EXTERIOR FACINGS (Optional): Materials installed in accordance with manufacturer's installation instructions:
  - Masonry brick veneer or concrete
  - Portland cement or synthetic stucco systems with selffurring metal lath or adhesive base coat
  - Hardboard, wood structural panel, plywood, or fibercement siding
  - Metal siding
  - · Vinyl siding exterior plastic

# Fire Retardant Wood FlamePRO® Lumber and Plywood ASTM E119 Rating: One-Hour Load Bearing (2015 NDS – F 0.96 for FRWT) (Rated from Interior and Exterior Side)

## 1 Hour Load Bearing Wall



- GYPSUM BOARD (Interior): One-layer Type X complying with ASTM C1396, minimum 5/8-inch-thick (16 mm), 4 feet (1.2 m) wide applied vertically, fastened to framing. Joints covered with paper tape and joint compound. Fasteners covered with joint compound. Minimum No. 6 x 15/8-inchlong (41 mm) Type S or W screws, spaced maxium. 6 inches (152 mm) on center o.c.
- 2. CERTIFIED MANUFACTURER: Koppers Performance Chemicals

CERTIFIED PRODUCT: FlamePRO®

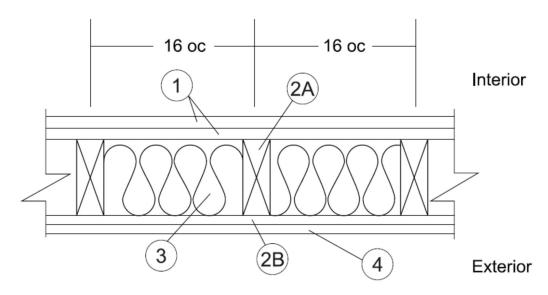
2A. CERTIFIED MODEL: FlamePRO® Lumber

FlamePRO® Lumber is minium 2 x 4 inches nominal wood studs, spaced maximum 16 inches (406 mm) o.c., or 2 x 6 inches nominal wood studs spaced 24 inches (610 mm) o.c., double top plates and single bottom plate fastened together with 16d common nails [31/2 inches x 0.162 inch (89 mm x 3.4 mm)], 16d box nails [31/2 inches x 0.135 inch (89 mm x 3.4 mm)], or 12d ring nails [31/4 inches x 0.135 inch(83 mm x 3.4 mm)].

- 2B. CERTIFIED MODEL (Exterior): FlamePRO® Plywood FlamePRO® Plywood, minimum <sup>15</sup>/<sub>32</sub>-inch-thick (11.9 mm), applied vertically over the specified framing with min. 2³/<sub>8</sub>-inch-long (60 mm), 0.113 inch (2.9 mm) diameter nails, spaced maximum 8 inches (203 mm) o.c. around the perimeter and maximum 12 inches (305 mm). o.c. in the field. Horizontal joints must be blocked.
- INSULATION: Fiberglass Class A batt insulation min. 3¹/₂-inch-thick (89 mm) R-13 friction fit between the studs. If 2 x 6 inches nominal wood studs are used, fiberglass batt insulation shall be min. 5¹/₂-inch-thick (1400 mm) R-19.
- EXTERIOR FACINGS: Materials installed in accordance with manufacturer's installation instructions:
  - <sup>3</sup>/<sub>4</sub>-inch-thick (19.1 mm) cement plaster (1:4 ratio of cement to sand for scratch coat and 1:5 ratio for brown coat)
  - Nominal 2.7 inch (68.5 mm) thick solid brick fastened using min. 22 GA ties
  - Nominal 2.3 inch (58.4 mm) thick hollow brick fastened using min. 22 GA wall ties

# Fire Retardant Wood FlamePRO® Lumber and Plywood ASTM E119 Rating: Two-Hour Load Bearing (2015 NDS – F 0.96 for FRWT) (Rated Two-Hour from Interior and Rated One-Hour from Exterior Side)

## 2 Hour Load Bearing Wall



1. GYPSUM BOARD (Interior): Two-layers USG Firecode<sup>®</sup> C Core, complying with ASTM C1396, or equivalent, minimum <sup>5</sup>/<sub>8</sub>-inch-thick (15.69 mm), 4 feet (1.2 mm) wide applied vertically, fastened to framing. Face layer joints staggered with base layer and covered with paper tape and joint compound.

FASTENERS (Not Shown)

FACE LAYER- Minimum No. 6 x 2 inches (51 mm) long Type S or W screws spaced maximum 8 inches (203 mm) on center (o.c.) and heads covered with joint compound.

BASE LAYER - Minimum No. 6 x  $1^5/8$ -inch (51 mm) long Type S or W screws, spaced maximum 6 inches (152 mm).

CERTIFIED MANUFACTURER: Koppers Performance Chemicals

CERTIFIED PRODUCT: FlamePRO®

2A. CERTIFIED MODEL: FlamePRO® Lumber

FlamePRO® Lumber is minimum 2 x 4 inches nominal wood studs, spaced maximum 16 inches (406 mm) o.c., or 2 x 6 inches nominal wood studs spaced 24 inches (610 mm) o.c., double top plates and single bottom plate fastened together with 16d common nails [ $3^{1}/_{2}$  inches x 0.162 inch (89 mm x 4.1mm)], 16d box nails [ $3^{-1}/_{2}$  inches x 0.135 inch (89 mm x 3.4 mm)], or 12d ring nails [ $3^{1}/_{4}$  inches. x 0.135 inch (83 mm x 3.4 mm)].

- 2B. CERTIFIED MODEL (Exterior): FlamePRO® Plywood FlamePRO® Plywood, minimum <sup>15</sup>/<sub>32</sub>-inch-thick (11.9 mm), applied vertically over the specified framing with minimum 2³/<sub>8</sub>-inches-long(60.3 mm), 0.113 inch (2.9 mm) diameter nails, spaced maximum 8 inches (203 mm) o.c. around the perimeter and maximum 12 inches (305 mm) o.c. in the field. Horizontal joints must be blocked.
- INSULATION: Fiberglass Class A batt insulation min. 3<sup>1</sup>/<sub>2</sub>- inch-thick (89 mm) R-13 friction fit between the studs. If 2 x 6 inches nominal wood studs are used, fiberglass batt insulation shall be min. 5<sup>1</sup>/<sub>2</sub>-inch-thick (140 mm) R-19.
- 4. EXTERIOR FACINGS: Materials installed in accordance with manufacturer's installation instructions:
- ¾-inch-thick (19.1 mm) cement plaster (1:4 ratio of cement to sand for scratch coat and 1:5 ratio for brown coat)
- Nominal 2.7 inch (68.5 mm) thick solid brick fastened using min. 22 GA ties
- Nominal 2.3 inch (58.4 mm) thick hollow brick fastened using min. 22 GA wall ties



### **ICC-ES Evaluation Report**

### **ESR-4244 LABC and LARC Supplement**

Reissued August 2023 Revised September 2023 This report is subject to renewal August 2024.

www.icc-es.org | (800) 423-6587 | (562) 699-0543

A Subsidiary of the International Code Council®

DIVISION: 06 00 00—WOOD, PLASTICS AND COMPOSITES Section: 06 05 73.13—Fire-Retardant Wood Treatment

**REPORT HOLDER:** 

KOPPERS PERFORMANCE CHEMICALS, INC.

**EVALUATION SUBJECT:** 

FLAMEPRO® FIRE-RETARDANT-TREATED WOOD

#### 1.0 REPORT PURPOSE AND SCOPE

### Purpose:

The purpose of this evaluation report supplement is to indicate that FlamePRO<sup>®</sup> fire-retardant-treated wood, described in ICC-ES evaluation report <u>ESR-4244</u>, has also been evaluated for compliance with the codes noted below as adopted by the Los Angeles Department of Building and Safety (LADBS).

### Applicable code editions:

- 2020 City of Los Angeles Building Code (LABC)
- 2020 City of Los Angeles Residential Code (LARC)

### 2.0 CONCLUSIONS

The FlamePRO® fire-retardant-treated wood, described in Sections 2.0 through 7.0 of the evaluation report <u>ESR-4244</u>, complies with the LABC Chapter 23, and the LARC Chapter 8, and is subjected to the conditions of use described in this supplement.

### 3.0 CONDITIONS OF USE

The FlamePRO® fire-retardant-treated wood described in this evaluation report supplement must comply with all of the following conditions:

- All applicable sections in the evaluation report <u>ESR-4244</u>.
- The design, installation, conditions of use and identification of the FlamePRO® fire-retardant-treated wood are in accordance with the 2018 *International Building Code*® (IBC) and the 2018 *International Residential Code*® (IRC) provisions noted in the evaluation report ESR-4244 as applicable.
- The design and installation are in accordance with additional requirements of LABC Chapters 16 and 23, as applicable.

Under the LARC, an engineered design in accordance with LARC Section R301.1.3 must be submitted.

This supplement expires concurrently with the evaluation report, reissued August 2023 and revised September 2023.





### **ICC-ES Evaluation Report**

### **ESR-4244 CBC and CRC Supplement**

Reissued August 2023 Revised September 2023 This report is subject to renewal August 2025.

www.icc-es.org | (800) 423-6587 | (562) 699-0543

A Subsidiary of the International Code Council®

DIVISION: 06 00 00—WOOD, PLASTICS, AND COMPOSITES Section: 06 05 73.13—Fire-Retardant Wood Treatment

**REPORT HOLDER:** 

KOPPERS PERFORMANCE CHEMICALS

**EVALUATION SUBJECT:** 

FLAMEPRO® FIRE-RETARDANT-TREATED WOOD

#### 1.0 REPORT PURPOSE AND SCOPE

### Purpose:

The purpose of this evaluation report supplement is to indicate that FlamePRO® fire-retardant-treated wood, described in ICC-ES evaluation report ESR-4244, has also been evaluated for compliance with the codes noted below.

### Applicable code editions:

■ 2019 California Building Code (CBC)

For evaluation of applicable chapters adopted by the California Office of Statewide Health Planning and Development (OSHPD) AKA: California Department of Health Care Access and Information (HCAI) and the Division of State Architect (DSA), see Sections 2.1.1 and 2.1.2 below.

■ 2019 California Residential Code (CRC)

### 2.0 CONCLUSIONS

### 2.1 CBC:

The FlamePRO® fire-retardant-treated wood, described in Sections 2.0 through 7.0 of the evaluation report ESR-4244, complies with CBC Chapter 23, provided the design and installation are in accordance with the 2018 *International Building Code*® (IBC) provisions noted in the evaluation report.

### 2.1.1 OSHPD:

The applicable OSHPD Sections and Chapters of the CBC are beyond the scope of this supplement.

### 2.1.2 DSA:

The applicable DSA Sections and Chapters of the CBC are beyond the scope of this supplement.

### 2.2 CRC:

The FlamePRO® fire-retardant-treated wood, described in Sections 2.0 through 7.0 of the evaluation report ESR-4244, complies with CRC Chapter 8, provided the design and installation are in accordance with the 2018 *International Residential Code*® (IRC) provisions noted in the evaluation report.

This supplement expires concurrently with the evaluation report, reissued August 2023 and revised September 2023.

